SDIO PRODUCT SPECIFICATION

IEEE 802.11 b/g/n 2.4GHz 1T1R WiFi Module

JC-TSM89ES (Realtek RTL8189ES) Single Module

Version 1.0

General Description

The Realtek RTL8189ES is a highly integrated single-chip 802.11n Wireless LAN (WLAN) network SDIO interface (SDIO 1.1/2.0/3.0 compliant) controller. It is a WLAN MAC, a 1T1R capable WLAN baseband, and WLAN RF in a single chip. The RTL8189ES provides a complete solution for a high throughput performance integrated wireless LAN device.

The RTL8189ES WLAN baseband implements Orthogonal Frequency Division Multiplexing (OFDM)with 1 transmit and 1 receive path and is compatible with the IEEE 802.11n specification. Features include one spatial stream transmission, short guard interval (GI) of 400ns, spatial spreading, and transmission over20MHz and 40MHz bandwidth.

For legacy compatibility, Direct Sequence Spread Spectrum (DSSS), Complementary Code Keying (CCK) and OFDM baseband processing are included to support all IEEE 802.11b and 802.11g data rates. Differential phase shift keying modulation schemes, DBPSK and DQPSK with data scrambling capability, are available, and CCK provides support for legacy data rates, with long or short preamble. The high-speed FFT/IFFT paths, combined with BPSK, QPSK, 16QAM, and 64QAM modulation of the individual subcarriers and rate compatible punctured convolutional coding with coding rate of 1/2, 2/3, 3/4, and 5/6, provide higher data rates of 54Mbps and 150Mbps for IEEE 802.11g and 802.11n OFDM respectively.

The RTL8189ES WLAN Controller builds in an enhanced signal detector, an adaptive frequency domain equalizer, and a soft-decision Viterbi decoder to alleviate severe multi-path effects and mutual interference in the reception of multiple streams. Robust interference detection and suppression are provided to protect against Bluetooth, cordless phone, and microwave oven interference.

Efficient IQ-imbalance, DC offset, phase noise, frequency offset, and timing offset compensations are provided for the radio frequency front-end. Selectable digital transmit and receive FIR filters are provided to meet transmit spectrum mask requirements and to reject adjacent channel interference, respectively.

The RTL8189ES WLAN Controller supports fast receiver Automatic Gain Control (AGC) with synchronous and asynchronous control loops among antennas, antenna diversity functions, and adaptive transmit power control function to obtain the better performance in the analog portions of the transceiver.

The RTL8189ES WLAN MAC supports 802.11e for multimedia applications, 802.11i for security, and 802.11n for enhanced MAC protocol efficiency. Using packet aggregation techniques such as A-MPDU with BA and A-MSDU, protocol efficiency is significantly improved. Power saving mechanisms such as Legacy Power Save, and U-APSD, reduce the power wasted during idle time, and compensates for the extra power required to transmit OFDM. The RTL8189ES provides simple legacy and 20MHz/40MHz co-existence mechanisms to ensure backward and network compatibility.

Features

General

32-pin QFN

CMOS MAC, Baseband PHY, and RF in a single chip for IEEE 802.11b/g/n compatible WLAN

Complete 802.11n solution for 2.4GHz band

72.2Mbps receive PHY rate and 72.2Mbps transmit PHY rate using 20MHz bandwidth

150Mbps receive PHY rate and 150Mbps transmit PHY rate using 40MHz bandwidth

Compatible with 802.11n specification Backward compatible with 802.11b/g devices while operating in 802.11n mode

Host Interface

Complies with SDIO 1.1/2.0/3.0 for WLAN with clock rate up to 100MHz GSPI interface for configurable endian for WLAN

Standards Supported

IEEE 802.11b/g/n compatible WLAN IEEE 802.11e QoS Enhancement (WMM) 802.11i (WPA, WPA2). Open, shared key, and pair-wise key authentication services Selectable receiver FIR filters

Programmable scaling in transmitter and receiver to trade quantization noise against increased probability of clipping

Fast receiver Automatic Gain Control (AGC)

WLAN MAC Features

Frame aggregation for increased MAC efficiency (A-MSDU, A-MPDU)

Low latency immediate High-Throughput Block Acknowledgement (HT-BA)

PHY-level spoofing to enhance legacy compatibility

Power saving mechanism

Channel management and co-existence

Transmit Opportunity (TXOP) Short Inter-Frame Space (SIFS) bursting for higher multimedia bandwidth

WLAN PHY Features

IEEE 802.11n OFDM

One Transmit and one Receive path (1T1R) 20MHz and 40MHz bandwidth

transmission

Short Guard Interval (400ns)

DSSS with DBPSK and DQPSK, CCK modulation with long and short preamble OFDM with BPSK, QPSK, 16QAM, and

64QAM modulation. Convolutional Coding Rate: 1/2, 2/3, 3/4,

and 5/6
Maximum data rate 54Mbps in 802.11g and

150Mbps in 802.11n Switch diversity for DSSS/CCK

Hardware antenna diversity in per packet

On-chip ADC and DAC

Peripheral Interfaces

General Purpose Input/Output (8 pins) One configurable LED pins

PRODUCT SPECIFICATIONS

Main chipset WiFi Single Chip: Realtek RTL8189ES

Functional Specifications

Functional Specifications			
	WiFi:		
Standards	IEEE 802.11b, IEEE 802.11g, Draft IEEE 802.11n, IEEE 802.11d, IEEE 802.11e, IEEE 802.11h, IEEE 802.11i		
Bus Interface	WiFi: GSPI/SDIO		
Form Factor	L*W*H = 14mm*12.5mm*1.6mm +-0.2mm		
	802.11b:		
	11, 5.5, 2, 1 Mbps		
	802.11g: 54, 48, 36, 24, 18, 12, 9, 6 Mbps		
	802.11n:		
Data Rate	MCS 0 to 7 for HT20MHz		
	MCS 0 to 7 for HT40MHz		
	BT:		
	WiFi:		
Media Access Control	CSMA/CA with ACK BT:		
	AFH, Time Division		
	802.11b:		
	CCK, DQPSK, DBPSK		
	802.11g: 64 QAM, 16 QAM, QPSK, BPSK 802.11n:		
Modulation Techniques	5		
	64 QAM, 16 QAM, QPSK, BPSK		
Network Architecture	WiFi:		

	Ad-hoc mode (Peer-to-Peer)			
	Infrastructure mode			
	Scatter Net			
	WiFi 2.4GHz:			
	11: (Ch. 1-11) – United States			
Operating Channel	13: (Ch. 1-13) – Europe 14: (Ch. 1-14) – Japan			
Frequency Range	2.400GHz ~ 2.4835 GHz			
	802.11b@11Mbps 17dBm	802.11g@6Mbps 16dBm	802.11n 16dBm (MCS 0_HT20)	
Transmit Output Power – 1x1 (Tolerance: ±1dBm)		802.11g@54Mbps 15dBm	13dBm (MCS 7_HT20) 13dBm (MCS 0_HT40) 13dBm (MCS 7_HT40)	
	802.11b@11Mbps -84dBm	802.11g@54Mbps -73dBm	802.11n -69dBm (MCS 7_HT20)	
Receiver Sensitivity			-66dBm (MCS 7_HT40)	
	WiFi:			
	WPA, WPA-PSK, WPA2, WPA2-PSK, WEP 64bit & 128bit, IEEE			
Security	802.11x, IEEE 802.11i BT:			
	Simple Paring			
Operating Voltage	3.3 V ±9% I/O supply voltage			
OS supported	Windows XP/Win7/Linux/Android			

Power Consumption (3.3V)
(Typical)

WiFi:
TX Mode: (Conituous mode)
40mA (MCS7/BW40/-60dBm)

Associated Idle:
4mA

Unassociated Idle:
2.9mA

RF disable Mode:
3mA

Mechanical

	Length	Width	Height
Dimensions (mm)	14	12.5	1.8
, ,	(Tolerance:±0.2mm)	(Tolerance:±0.2mm)	(Tolerance:±0.2mm)

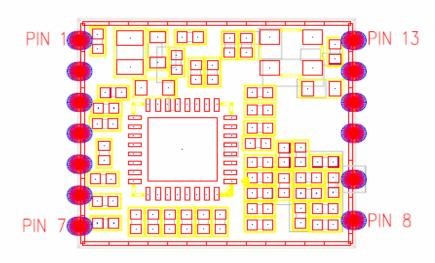


Fig.1 Top Layer (Top View)

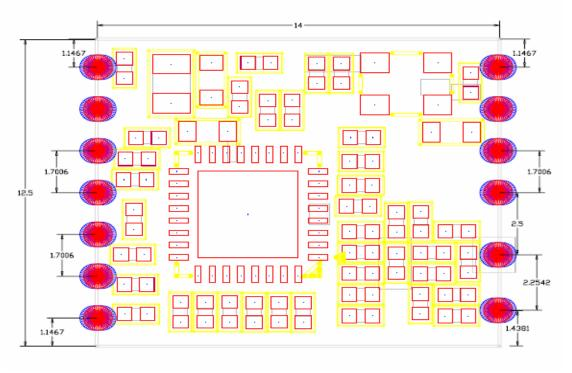


Fig.2 Size chart (Top View)

Block Diagram

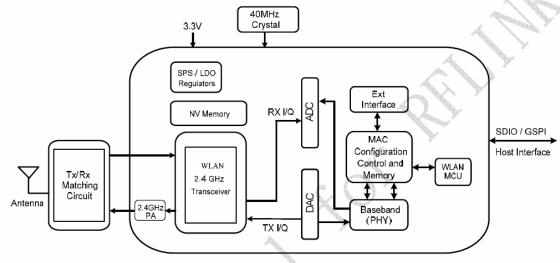


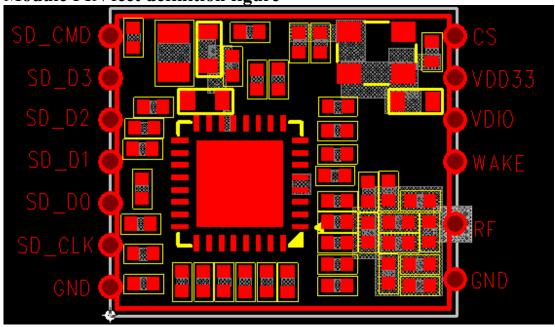
Figure 1. Single-Band 11n (1x1) Solution

Default this module only require 3.3V single power source and core voltage generated by internal voltage regulator.

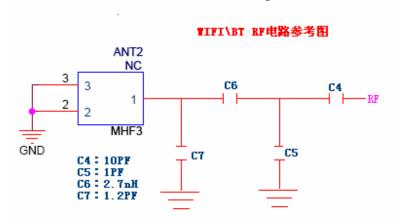
MODULE PIN ASSIGNMENT

Pin	Function	Pin	Function
1	SD_CMD	8	GND
2	SD_D3	9	RF
3	SD_D2	10	WAKE
4	SD_D1	11	VDIO VDD for SDIO Pin, the power supply is same as the signal level of SDIO bus (3.3V ~ 1.8V)
5	SD_D0	12	VDD33
6	SD_CLK	13	CS
7	GND		

Module PIN feet definition figure

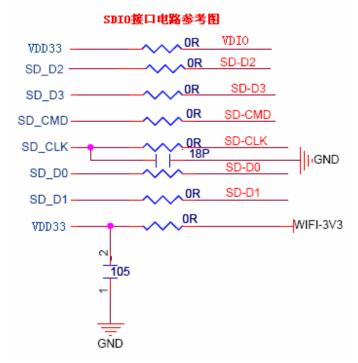


WIFI\BT RF Circuit reference pictures

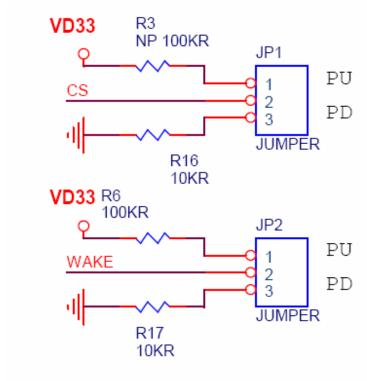


注:以上 RF 走线要做 50 欧的阻抗,走线不能走 90 度,单走线不能长于 15MM。

SDIO interface Circuit reference pictures



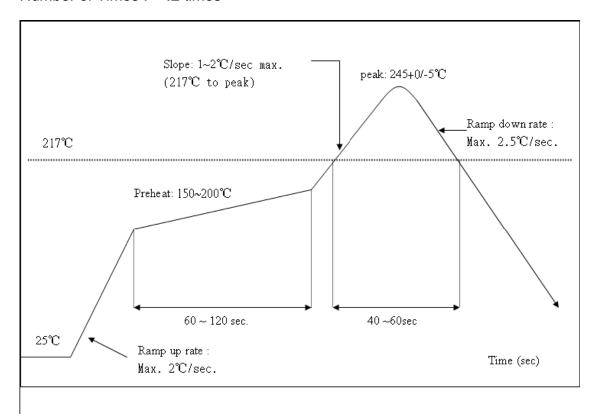
CS WAKE Reference circuits



CS, WAKE config.

Recommended Reflow Profile

Referred to IPC/JEDEC standard. Peak Temperature : <250°C Number of Times : ≤2 times



ID SETTING INFORMATION

ID OLITING INI GIVIII/VITGIV	1
	World Wide 13
	Channels 1-11 with active scan
Reg Domain	Channels 12,13 with passive scan
	Channel 14 with no scan
Reg Domain Code	0x0A
	WiFi:
	0x024C
Vendor ID	
Vendor ib	
	14/P
	WiFi :
	0x8179
Device ID	
Cubayatan Davias ID	Ov0470 (Depitals demandaged)
Subsystem Device ID	0x8179 (Realtek demoboard)
	0x024C
Subsystem Vendor ID	

ENVIRONMENTAL

Operating

Operating Temperature: 0°C to +70 °C

Relative Humidity: 5-90% (non-condensing)

Storage

Temperature: -40°C to +80°C (non-operating)
Relevant Humidity: 5-95% (non-condensing)

MTBF caculation

Over 150,000hours